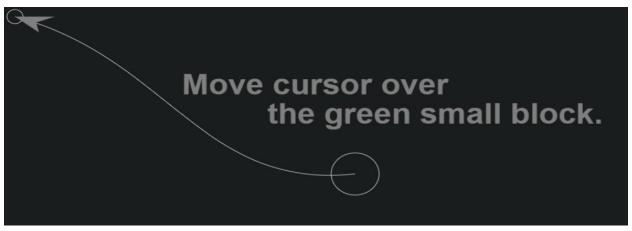
Lenovo BIOS Simulator with screen shot

In this blog, I will share Lenovo link where you can get screen shot of BIOS for documentation and know what various options are available within the BIOS. You don't need to power on a physical machine to find out BIOS settings.

Visit this link – https://download.lenovo.com/bsco/index.html

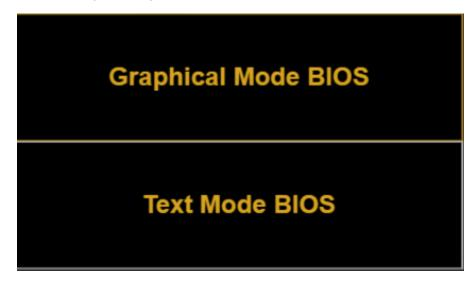
This is what you will see from the link





You can search for the model that you are working and get all the screen shot of the BIOS. For this example, I am going to look for P14s Gen 3 Intel and AMD.

You have 2 options to pick



ThinkPad

Setup



ဂ္ဂါဂုံ Config

() Date/Time

☆ Security

☆ Startup

₹ Restart

ThinkPad P14s Gen 3 (21AK,21AL)__

Main

UEFI BIOS Version N3BHTXXW UEFI BIOS Date(Year-Month-Day) 2022-01-29 **Embedded Controller Version** N3BHTXXW ME Firmware Version XX.X.XX.XXXX Machine Type Module 21AK System-unit serial number PF12345 System board serial number L112345678 No Asset Information Asset Tag CPU Type Intel(R) Core(TM) CPU CPU Speed 1.X00GHz Installed memory 8192MB UUID 79498acc-3133-11b2-a85c-123412341234 MAC Address(Internal LAN) 54 XX 75 XX 31 XX Preinstalled OS License XX **UEFI Secure Boot** On OA3 ID XX **BIOS Event log** (Simulator not support)



F1 General Help F9 Setup Defaults

Esc Exit

F10 Save and Exit

Lenovo PCSD Service Enablement - DFS Team

ThinkPad

Setup

Main

Config

Date/Time

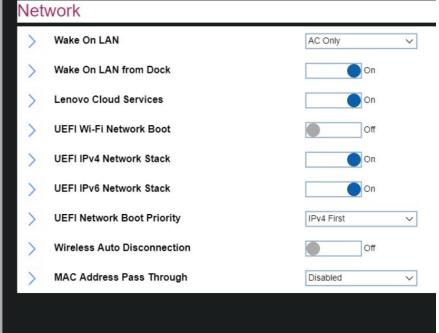
Security

,↑, Startup

() Restart

ThinkPad P14s Gen 3 (21AK,21AL)__

Config



Lenovo

F1 General Help F9 Setup Defaults Esc Exit

F10 Save and Exit

Lenovo PCSD Service Enablement - DFS Team

Lenovo PCSD Service Enablement - DFS Team

Contributed by Zongquan, v1.1, 2022/04/02

ThinkPad

Setup

Main

Config

Date/Time

Security

Startup

₹ Restart

ThinkPad P14s Gen 3 (21AK,21AL)__

Security

Password

Security Chip

Fingerprint

UEFI BIOS Update Option

Memory Protection

Virtualization

I/O Port Access

Internal Device Access

Absolute Persistence(R) Module

Secure Boot

Device Guard

ThinkShield secure wipe

Lenovo

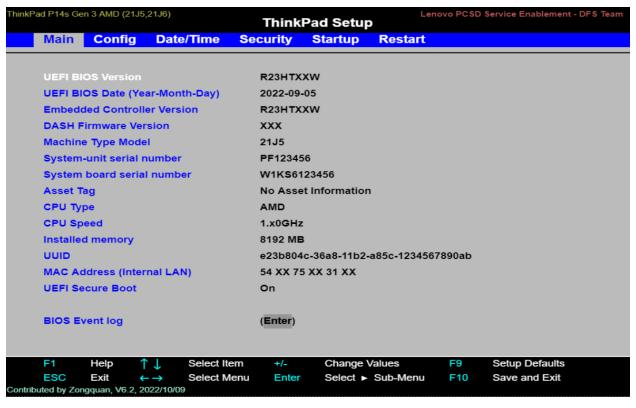
F9 Setup Defaults

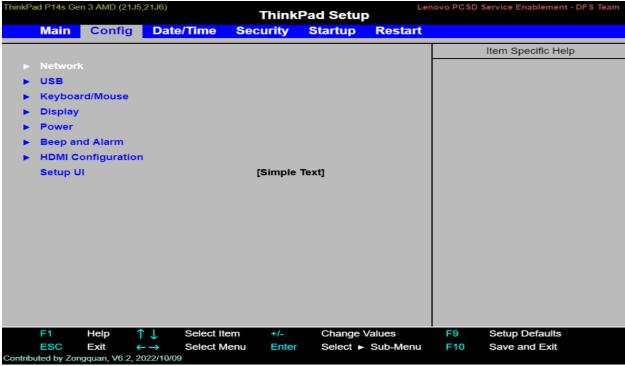
ThinkShield Passwordless Power-On Esc Exit

F10 Save and Exit

F1 General Help

Contributed by Zongguan, v1.1, 2022/04/02





This is quite handy to use when creating documentation. Enjoy!

Thanks

Ram

23rd Dec 2022