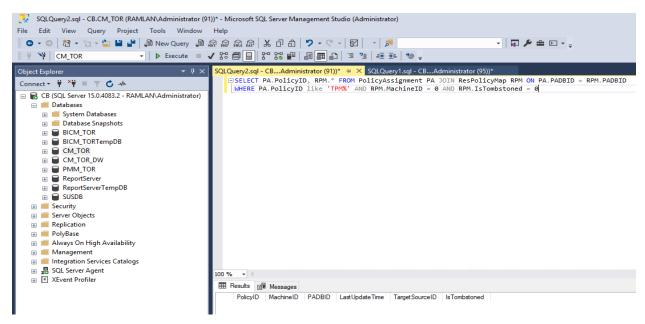
Installing KB10372804 on Current Branch 2103

Microsoft released above KB to fix MBAM issue with Bitlocker last week.

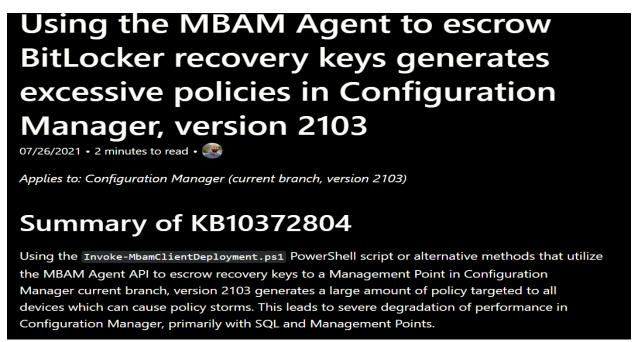
Before you install the update you can run this command on your sccm database to see, if you require. For me this was the output was EMPTY. As per Microsoft, if you see output after you run the command then you need to perform the update.

SELECT PA.PolicyID, RPM.* FROM PolicyAssignment PA JOIN ResPolicyMap RPM ON PA.PADBID = RPM.PADBID WHERE PA.PolicyID like 'TPM%' AND RPM.MachineID = 0 AND RPM.IsTombstoned = 0



The details are as follows:

https://docs.microsoft.com/en-us/mem/configmgr/hotfix/2103/10372804

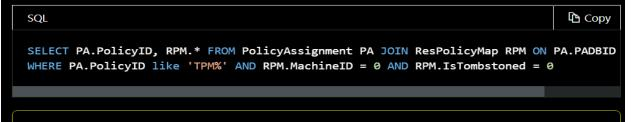


Update information for Microsoft Endpoint Configuration Manager, version 2103

An update to resolve this issue is available in the **Updates and Servicing** node of the Configuration Manager console for environments that have installed the following update rollup.

• KB10036164: Update rollup for Microsoft Endpoint Configuration Manager version 2103

To determine if you are affected by this issue, you can execute the following SQL query against each primary site's database.



(i) Important

This update prevents creation of excessive policies, but it does not remove any such policies that were previously created. If the above query returns a large amount of rows, contact Microsoft Support for assistance in removal of these policies.

Update replacement information

This update replaces the below update.

 KB10216365: Unable to move site database to SQL Always On availability group in Configuration Manager, version 2103

Restart information

This update does not require a computer restart.

Additional installation information

After you install this update on a primary site, pre-existing secondary sites must be manually updated. To update a secondary site in the Configuration Manager console, select Administration > Site Configuration > Sites > Recover Secondary Site, and then select the secondary site. The primary site then reinstalls that secondary site by using the updated files. Configurations and settings for the secondary site are not affected by this reinstallation. The new, upgraded, and reinstalled secondary sites under that primary site automatically receive this update.

Run the following SQL Server command on the site database to check whether the update version of a secondary site matches that of its parent primary site:

SQL

select dbo.fnGetSecondarySiteCMUpdateStatus ('SiteCode_of_secondary_site')

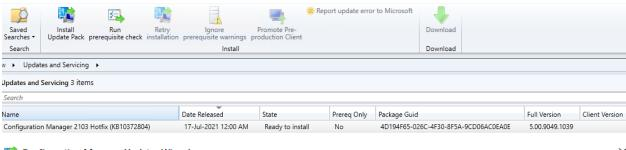
- If the value 1 is returned, the site is up to date, with all the hotfixes applied on its parent primary site.
- If the value 0 is returned, the site has not installed all the fixes that are applied to the
 primary site, and you should use the Recover Secondary Site option to update the
 secondary site.

File information

File information is available in the downloadable KB10372804_FileList.txt ☑ text file.

Release history

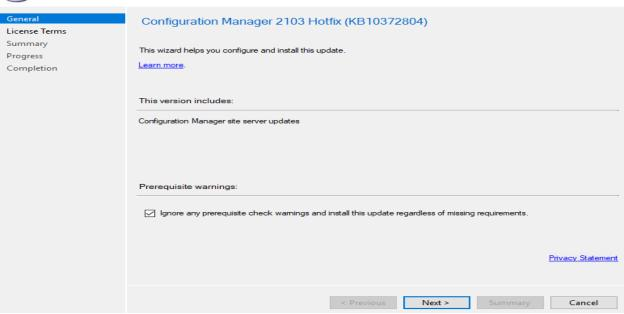
• July 26, 2021: Initial hotfix release



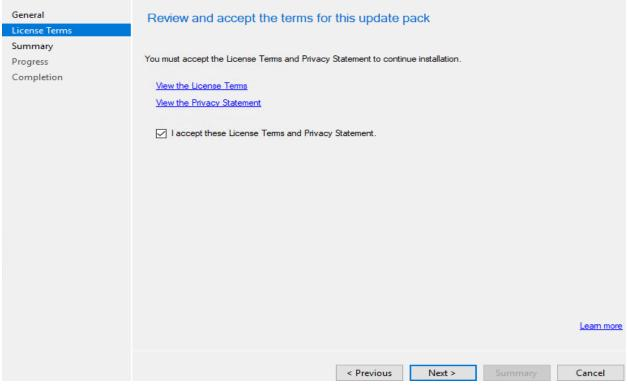
🚏 Configuration Manager Updates Wizard



General

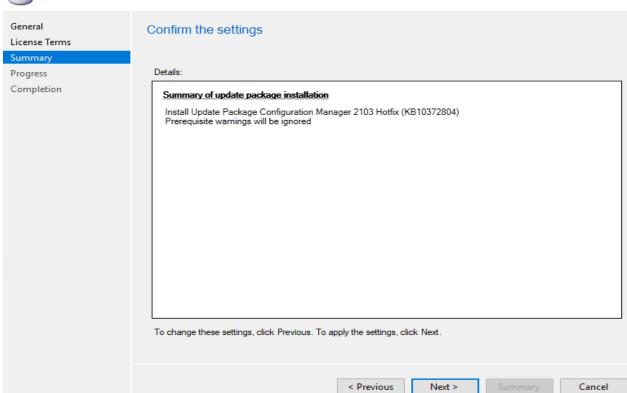


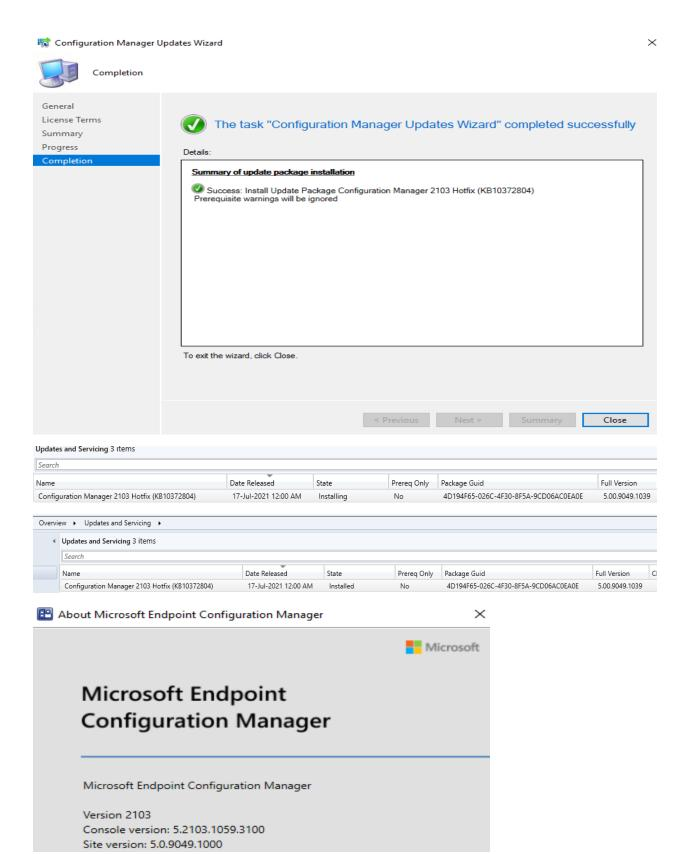




R Configuration Manager Updates Wizard







This concludes the KB install.

Thanks

Ram 7th Aug 2021