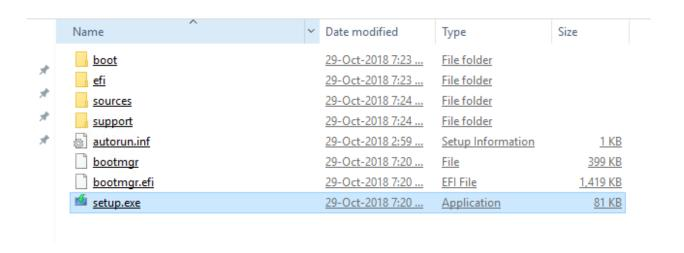
Upgrade Windows Server 2016 to Windows Server 2019

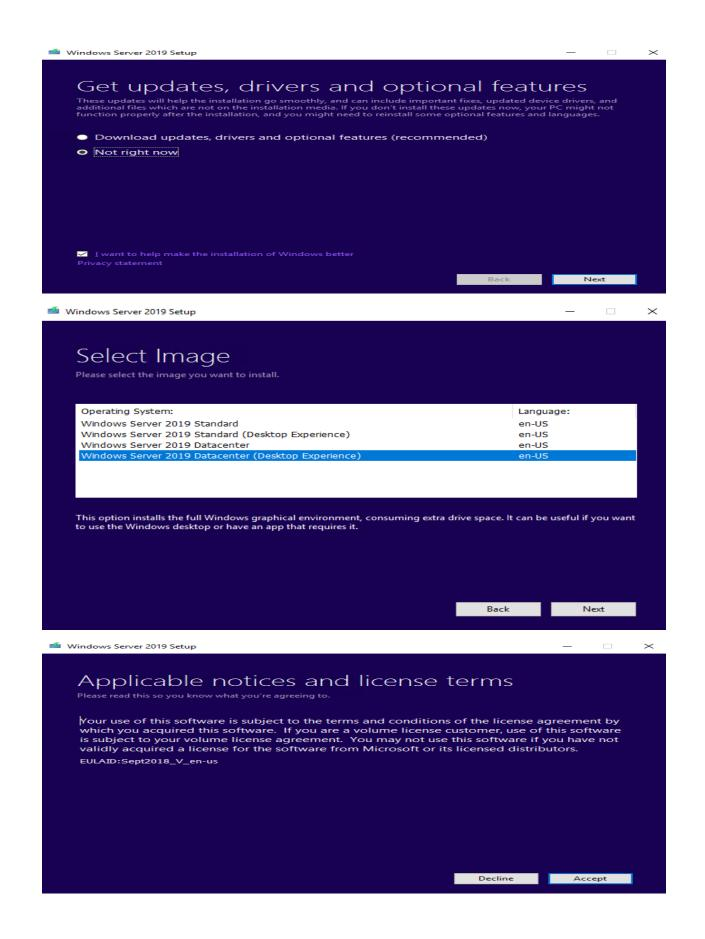
In this post, I will show you how to upgrade Server 2016 to Server 2019. I will be upgrading OFFICESERVER. Here is WinVer screen shot.



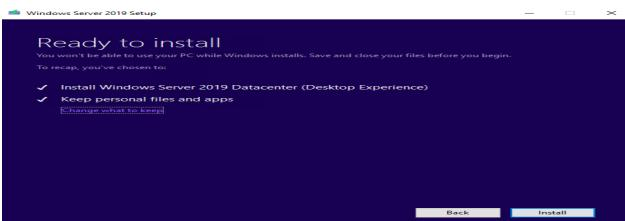
Copy Server 2019 ISO and mount the ISO to run setup.exe

> OFFICESERVER > DVD Drive (D:) SSS_X64FREV_EN-US_DV9 >











Your PC will restart several times. This might take a while.

0% complete

Cancel

Installing Windows Server 2019

Your PC will restart several times. This might take a while.

22% complete

Cancel

After restart the upgrade is complete. Here is WinVer details.



This concludes the upgrade of Server 2016 to Server 2019.

Thanks

Ram Lan 5th Jan 2019